

### City of Norwood Young America

2023 Financial Statement Audit

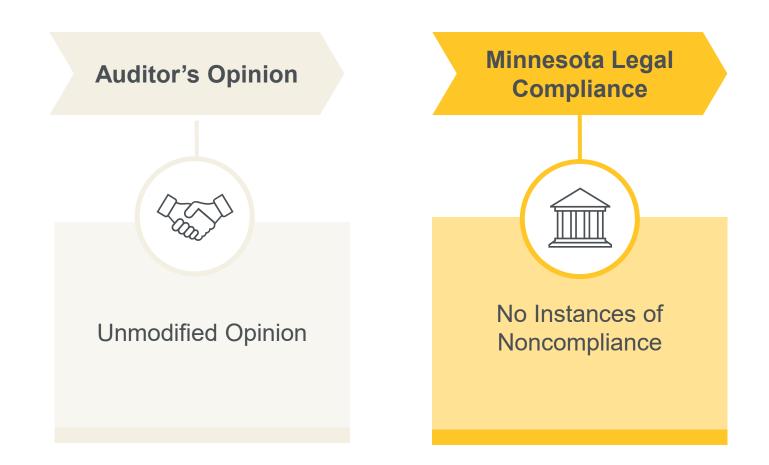


### Introduction

- Audit Opinion and Responsibility
- General Fund Results
- Other Governmental Funds
- Enterprise Funds
- Key Performance Indicators



### Audit Results



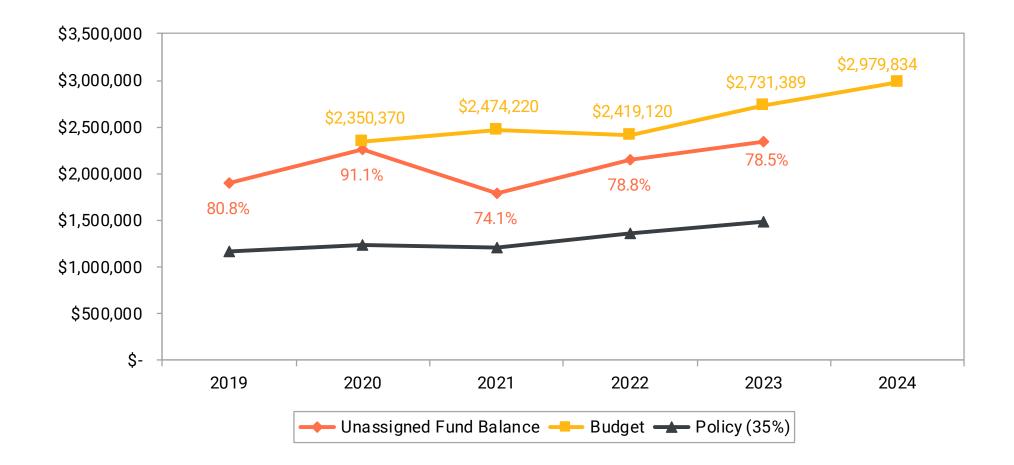


## Audit Results 2023 Audit Findings

- Preparation of Financial Statements
  - Internal Control Finding
- Limited Segregation of Duties
  - Internal Control Finding



# General Fund – Fund Balances

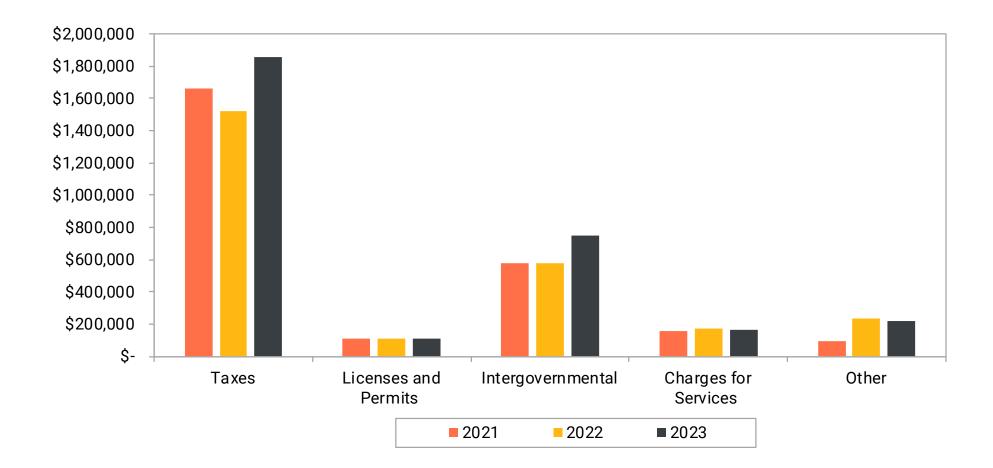




# General Fund Budget to Actual

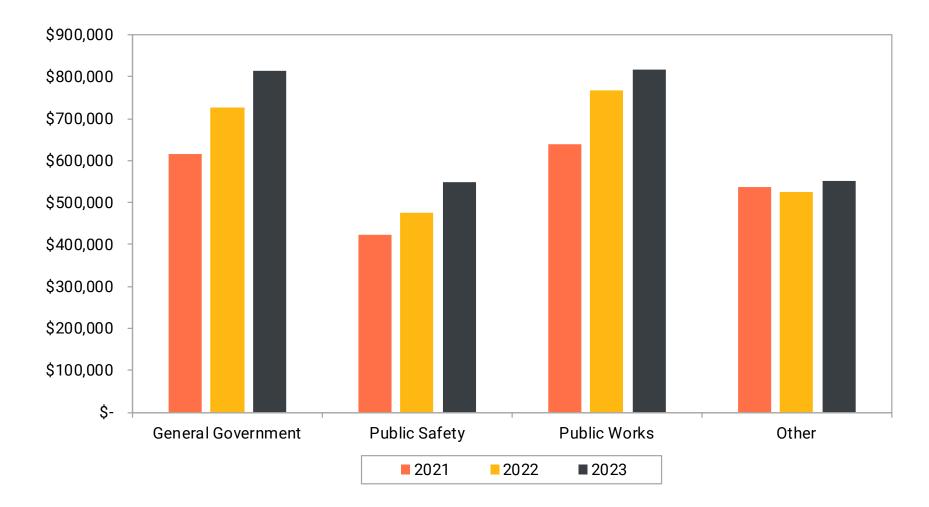
	Final Budgeted Amounts	Actual Amounts	Variance with Final Budget	
Revenues	\$ 2,731,389	\$ 3,063,134	\$ 331,745	
Expenditures	2,713,889	2,730,069	(16,180)	
Excess of Revenues	17 500	000.005		
Over Expenditures	17,500	333,065	315,565	
Other Financing Sources (Uses)				
Sale of capital assets	-	30,636	30,636	
Transfers out	(17,500)		17,500	
Total Other Financing Sources (Uses)	(17,500)	30,636	48,136	
Net Change in Fund Balances	-	363,701	363,701	
Fund Balances, January 1	2,151,272	2,151,272		
Fund Balances, December 31	<u>\$ 2,151,272</u>	<u>\$ 2,514,973</u>	\$ 363,701	

# General Fund Revenues by Type





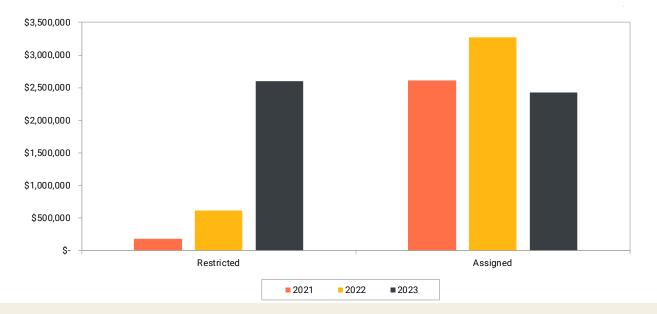
# General Fund Expenditures by Type



End				Fund Balances December 31,			Increase (Decrease)	
Fund			20232022		(Decrea			
Nonmajor Park Dedication Storm Water Donations Cemetery ARPA (Covid) Funds			\$	73,280 72,342 20,053 20,369	67,243 42,180 11,866 20,184	3	6,037 30,162 8,187 185 -	
Total			\$	186,044	<u> </u>	<u>\$ 4</u>	4,571	
\$80,000 \$70,000 \$60,000 \$50,000 \$40,000 \$30,000 \$20,000 \$10,000								
\$-	Restricted (Park Dedication Fund)	Committed (Donations Fund)	Committed (Cemetery Fund)	Committed (AR Funds)	PA Committed ( Water Fun			
	,	202		.023				

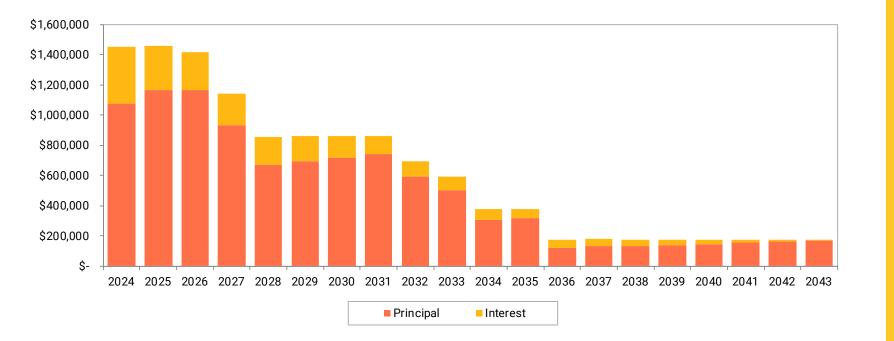
# Special Revenue Fund **Balances**

		Fund Balances December 31,				
Fund	2023	2022	(Decrease)			
Major			· · · · · · · · · · · · · · · · · · ·			
Capital	\$ 1,857,575	\$ 2,809,691	\$ (952,116)			
Merger Street Project	(223,797)	-	(223,797)			
Industrial Park Project	2,202,835	-	2,202,835			
Total major	3,836,613	2,809,691	1,026,922			
Nonmajor						
TIF 1-5	10,105	5,247	4,858			
TIF 3-3	(252,686)	(252,677)	(9			
TIF 3-4	(329,282)	(399,727)	70,445			
TIF 3-5	42,791	(21,936)	64,727			
TIF 3-6	(313,467)	(418,187)	104,720			
Street Improv. Project	154,361	192,652	(38,291			
Economic Recovery	60,324	57,391	2,933			
Cable TV Upgrades	8,864	11,832	(2,968			
Oak Lane Improvement	-	38,962	(38,962			
Underpass Project	(155,654)	(155,654)	-			
2nd Ave. Lift Station	-	105,293	(105,293			
2nd Avenue Improvements	347,427	400,726	(53,299			
Land Acquisition Fund	346,147	267,152	78,995			
Total Nonmajor	(81,070)	(168,926)	87,856			
Total	\$ 3,755,543	\$ 2,640,765	\$ 1,114,778			

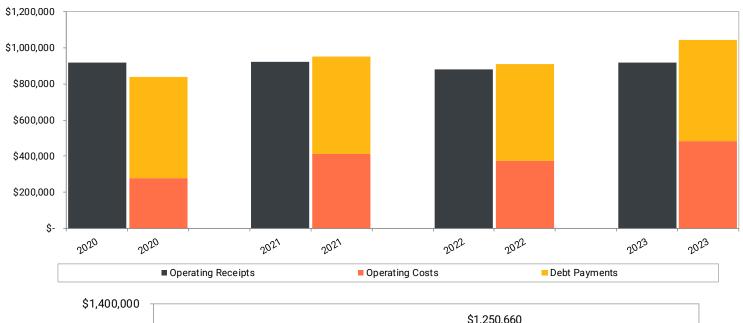


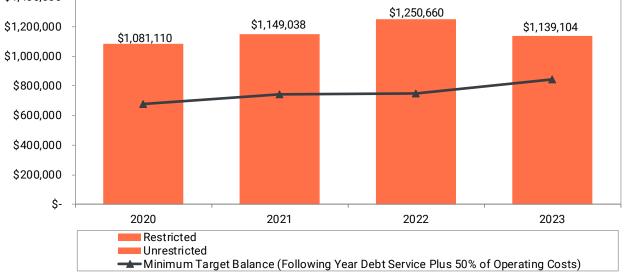
Capital Project Fund Balance

		Total Cash		Total Assets		Bonds Outstanding		Maturity Date	
517	Oak Grove Debt Service	\$	325,223	\$	325,223	\$	995,000	2031	
520	2013B Infrastructure Debt Service		69,630		70,523		-	Matured	
521	2016A Refunding Debt Service		259,355		261,089		1,415,000	2035	
522	2020A G.O Refunding Bonds		1,140,218		1,215,765		2,902,095	2038	
523	2021A G.O Infrastructure Bonds		169,744		374,480		695,000	2032	
524	2022A G.O Infrastructure Bonds		204,499		455,125		1,865,000	2033	
493	2023A Abatement Bonds		(738)		(738)		2,165,000	2043	
	Total	\$	2,167,931	\$	2,701,467	\$	10,037,095		



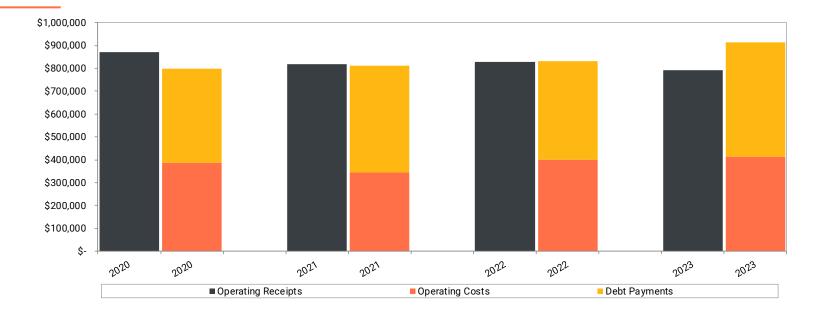
### Debt Service Funds

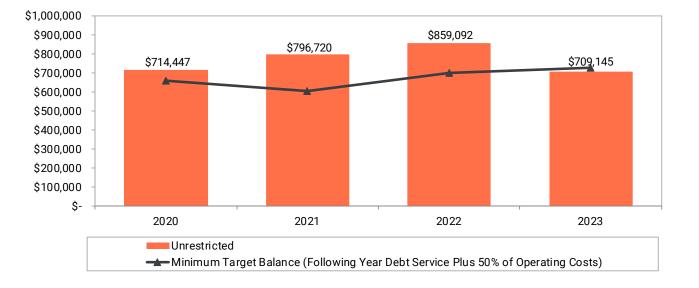




### Water Fund

#### Cash Flows from Operations and Cash Balances

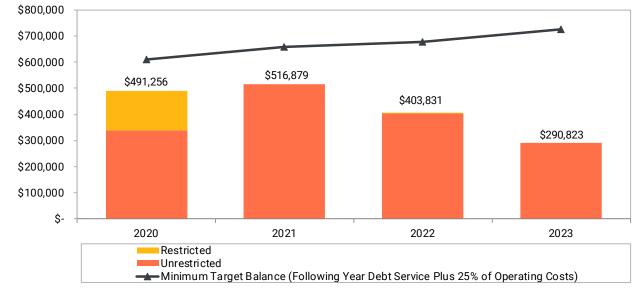




### Sewer Fund

Cash Flows from Operations and Cash Balances

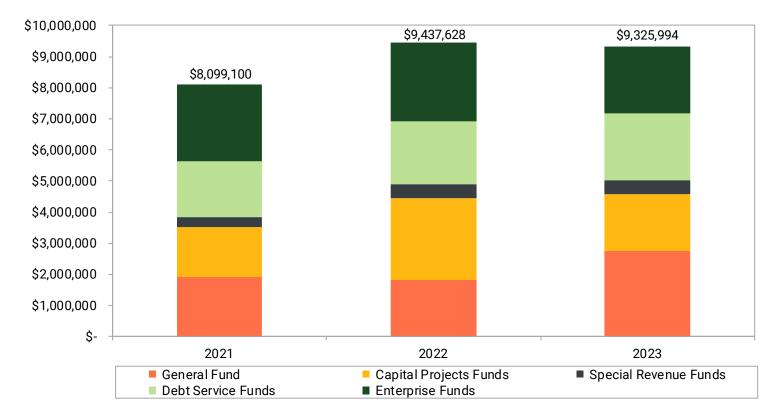




### Harbor at Peace Fund

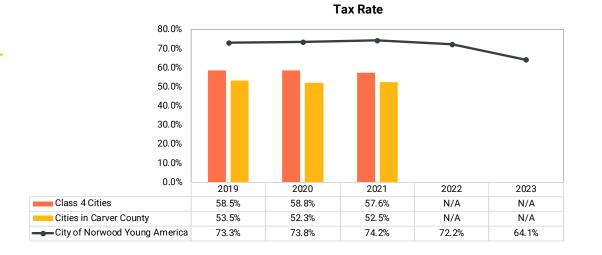
Cash Flows from Operations and Cash Balances

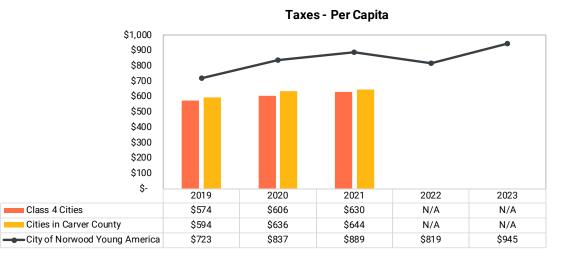
# Cash and Investments Balances by Fund Type



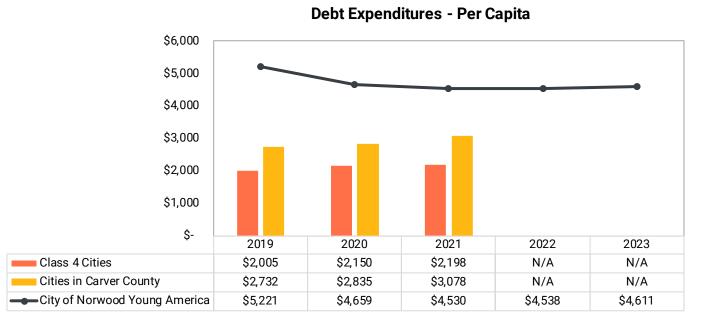


### **Taxes** Key Performance Indicators



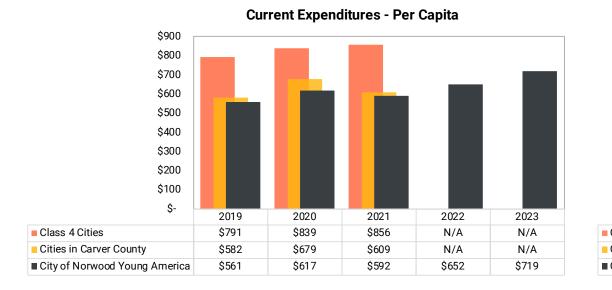


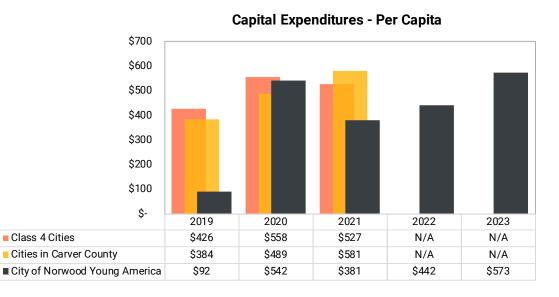
### Debt Key Performance Indicators





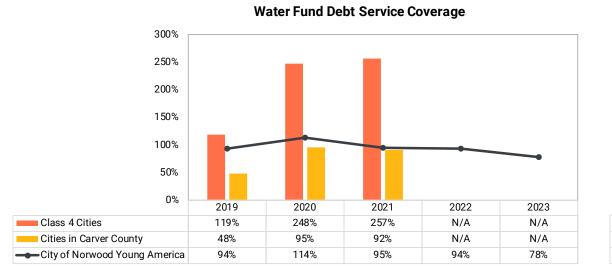
### **Expenditures** Key Performance Indicators

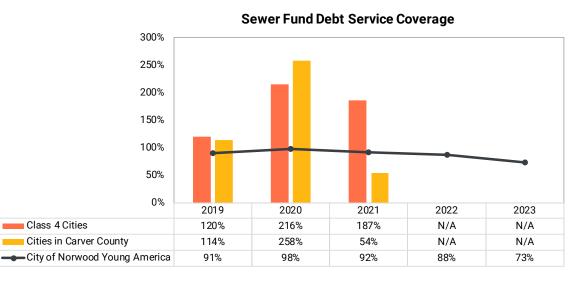




18

### Enterprise Funds Key Performance Indicators





### Your Abdo Team



Bonnie Schwieger, CPA Partner Jason Fagan Associate

bonnie.schwieger@abdosolutions.com

jason.fagan@abdosolutions.com

